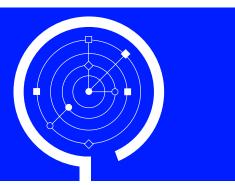
MyRefinitiv

A single log-in that brings all your products and services together in one place



MyRefinitiv e-billing

MyRefinitiv provides you with a single access point to a suite of time-saving services across billing, account administration and support.

See your outstanding balance and much more

The Dashboard includes a summary of any new and past due invoices. To view more billing information, navigate from the menu on the left-hand side and select **Billing & Pricing** where you are able to view all invoice and credit note data as well as correspondence.

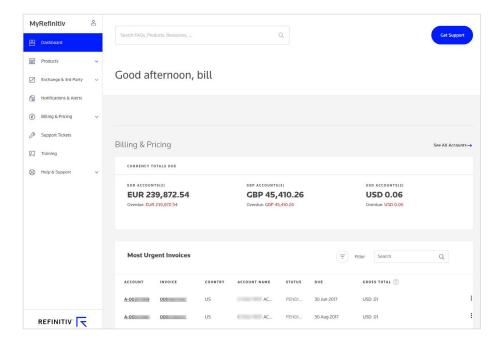
How to access MyRefinitiv billing & pricing

If you have communicated to Refinitiv that you are in a billing role, you will be set up automatically to see your invoices and several other useful billing & pricing features in the MyRefinitiv portal. Simply register or log in here: my.refinitiv.com.

If you cannot see Billing & Pricing on the left-side menu and require access, please click here and select I need help using MyRefinitiv Billing. After completing the short form, you will receive an email confirmation once set up.

To request a change to which accounts you can view

If you want to change which accounts you or a colleague have access to, please click here and select I need to change the billing accounts I have access to. After completing the short form, you will receive an email confirmation once set up.

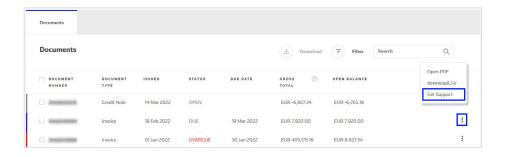


Invoice summary on the Dashboard

The Dashboard includes a summary of any new and past due invoices.

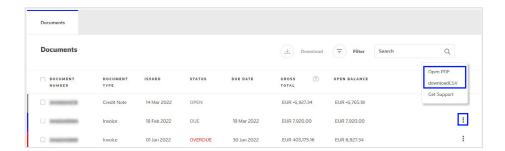
To view more billing information, navigate from the menu on the left-hand side and select **Billing & Pricing**. You can see a summary of the accounts you are permissioned for and their respective due and past due invoices on this page. The view differs slightly depending on whether you are permissioned to view one or multiple accounts and if the billing accounts are in the same currency or multiple.





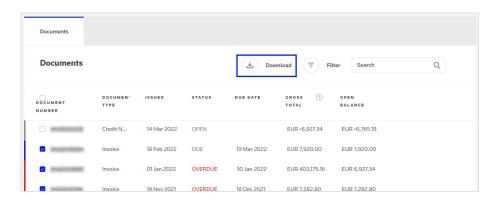
Raise and track billing queries

If you have a question or query about any of the invoice or account details you are viewing, you can choose to **Get** Support from the menu. Complete the short form; your query will be directed to the appropriate team who will work with you to resolve the query.

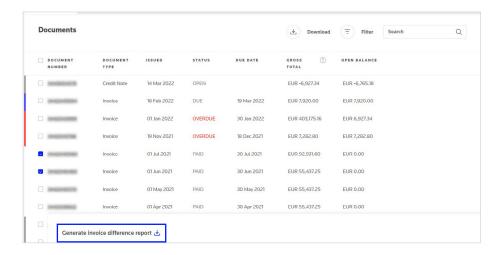


Download invoices, credit notes, correspondence

To download a single document, you can click the menu next to the item and choose to either Open PDF or Download CSV.

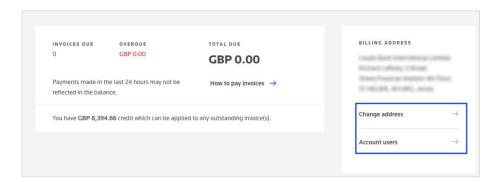


To download multiple documents, you can click to select the invoices you want, or select all and then click Download. You will have the option to choose a pdf or csv output file.



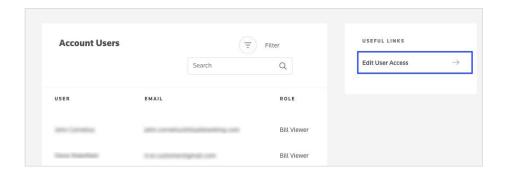
Compare two invoices

You can compare two subsequent invoices through the 'Invoice Difference Report.' This allows you to analyse the differences in line item details between two billing periods. Select the two invoices you want to download from the table and click Generate invoice difference report.



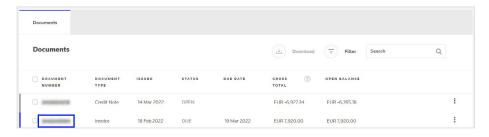
Request an account name or billing address update

Click the Account Number to see the account summary. You can request Refinitiv to change an account name or address by clicking on the Change address link on the Account Summary page. After completing the short form, you will receive an email confirmation once updated.



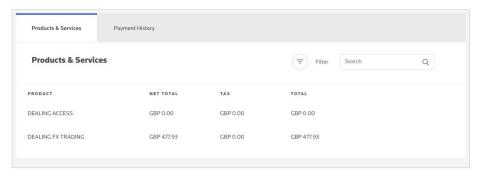
View the users who have access to view the billing account

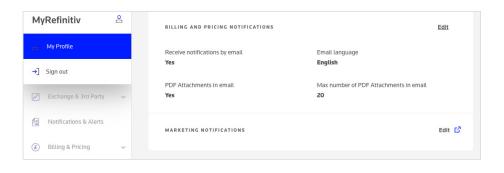
Click the Account Number to see the account summary. You can view which users at your organisation have access to view invoices for a specific billing account by clicking on the Account users link on the Account Summary page. If you want to amend who has access or if you want Refinitiv to update any data, click the Edit User Access link.



View invoice or credit summary

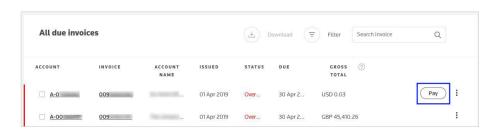
Click the **Document Number** to see the invoice or credit summary. On the invoice or credit note summary you can see further information, such as **Payment** History and Products & Services. To access this, click on the invoice or credit note number.





View and edit billing notification preferences

By default, you will be set up to receive billing notifications via email with a link to retrieve the documents from MyRefinitiv. If you would prefer to receive your invoices and correspondence as PDF attachments, you can edit your preferences by clicking My Profile, scrolling to the Billing and Pricing Notifications section and clicking Edit. Complete the short form; you will receive an email confirmation once updated.



Pay your invoice online

For the US and Canada, we offer the ability to pay online. Click on the Pay button or select multiple invoices and choose pay selected.

Correspondence Pricing Information Support Tickets

Correspondence

Access billing correspondence (such as price increase letters and overdue notices) by choosing the sub-menu under Billing & Pricing. You will be alerted when new correspondence has been added.

Visit refinitiv.com





Refinitiv, an LSEG (London Stock Exchange Group) business, is one of the world's largest providers of financial markets data and infrastructure. With \$6.25 billion in revenue, over 40,000 customers and 400,000 end users across 190 countries, Refinitiv is powering participants across the global financial marketplace. We provide information, insights and technology that enable customers to execute critical investing, trading and risk decisions with confidence. By combining a unique open platform with best-in-class data and expertise, we connect people to choice and opportunity – driving performance, innovation and growth for our customers and partners.

